

## PHOTOELECTRIC BEAM SENSOR

CE

(TWIN BEAM)

PB-30TK(K)/(W) · PB-60TK(K)/(W)

C N1702

Outdoor 100ft.(30m) Indoor 200ft.(60m)

Outdoor 200ft.( 60m) Indoor 400ft.(120m)



Patent pending : 1 Utility model registered : 1 Utility model pending : 1 Design registered : 1



Pole mount

The PULNIX "TWIN"
photoelectric beam is designed to meet
the highest standards of quality and
reliability for photoelectric beam
intrusion detection. Unique twin
beams are synchronized to work
together to reinforce the range and
stability in severe weather conditions.
The system has a rotary optical system for
easy installation and the special lens
design aids in proper alignment.

#### HIGH RELIABILITY

Synchronized twin beams reduce false alarms caused by flying birds and falling leaves.

#### **EXTERNAL LIGHT PROTECTION**

Trouble-free condition in 50,000 lx illumination fluctuation is assured by external light compensation circuit a filter, specially designed, that cuts visible rays effectively. Excellent tolerance against sun light, automobile head light, fluorescent light or mercury light.

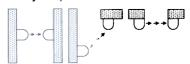
#### **EASY BEAM ALIGNMENT**

The special view finder allows for fast aiming and assures good alignment. Equipped with monitor jack to check sensitivity.

#### **ROTARY OPTICAL SYSTEM**

The optical system of both the transmitter and receiver can be rotated a full 180° which allows for side aiming.

Therefore the units do not have to be mounted face to face and the beam direction can not be discerned by simple observation.



#### **INSECT PROTECTION**

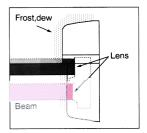
A sealed optical system prevents intrusion and interference by insects.

#### OTHER FEATURES

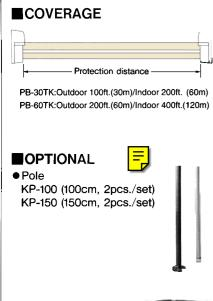
- \* Automatic Gain Control circuit loaded
- \*Wide adjustment (horizontally  $\pm 90^\circ$ , vertically  $\pm 10^\circ$ )
- \* Two different colors housing (Black/White)

#### PROTECTION AGAINST FROST/DEW

As a special hood is attached on sensor cover, beam protection continues without interruption even when the cover is screened by frost or dew.



### **PHOTOELECTRIC BEAM SENSOR**



 Pole cover (2pcs./set)
 BP-60TE (pole cap, screw included)



Housing case KH-120



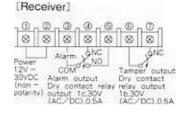
Pole attachment (2pcs./set)
 BP-60A



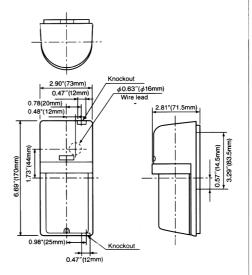
#### TERMINAL ARRANGEMENT

[Transmitter]





#### **EXTERNAL DIMENSIONS**



#### **■**SPECIFICATIONS

The specifications are subject to change without notice.

	•	
Model	PB-30TK(K)/(W)	PB-60TK(K)/(W)
Detection system	Simultaneous breaking of 2 beams	
Infrared beam	LED pulsed beam, Double modulation	
Protection distance	Outdoor 30m(100') or less Indoor 60m(200') or less	Outdoor 60m(200') or less Indoor 120m(400') or less
Max.beam range (Approximation)	Outdoor 300m(1000') or less Indoor 300m(1000') or less	Outdoor 600m(2000') Indoor 600m(2000')
Response time	50msec. to 700msec.(Variable at pot)	
Supply voltage	12V to 30VDC(Non-polarity)	
Current consumption	53mA or less	80mA or less
Alarm output	Dry contact reray output form C Contact action :Interruption time +delay time (1 to 3 sec.) Contact capacity : 30V (AC/DC) 0.5A or less	
Tamper output	Dry contact reray N/C Action :Activated when cover is detached. Contact capacity : 30V (AC/DC) 0.5A or less	
Alarm LED	Red LED (Receiver) ON: when an alarm is initiated.	
Attenuation LED	Red LED (Receiver) ON: when beam is attenuated.	
Functions	Monitor jack output, AGC circuit, Frost proof cover	
Ambient temperature range	-25°C to +60°C (-13°F to + 140°F)	
Mounting positions	Indoor / Outdoor	
Wiring	Terminals	
Weight	Transmitter: 380g (13.3oz)Receiver: 400g(14oz)	
Appearance	PC resin (wine red)	

Please note: This sensor is designed to detect intrusion and to initiate an alarm, it is not a burglary-preventing device. PULNiX is not responsible for damage, injury or losses caused by accident, theft, Acts of God (including inductive surge by lightning), abuse, misuse, abnormal usage, faulty installation or improper maintenance.

LEAF 6-00R15-4

# **PULNIX**

In Japan

Takenaka Engineering Co., Ltd 83-1, Gojo-sotokan, Higashino, Yamashina-ku, Kyoto 607-8156, Japan Tel: 81-75-801-6651 Fax: 81-75-893-3816

17th //www.takex.co.ip

In the U.S.

Pulnix Sensors Inc. 230E, Caribbean Drive Surinyvale, CA 94089, U.S.A Te1: 408-747-0100 Fax: 408-734-1100

http://www.pulnix.sensors.con

In Australia

Pulnix Sensors Inc. Unit 16, 35 Garden Road, Clayton, Victoria 3168, Australia Tel: 03-9646-0533

Tel: 03-9646-0533 Fax: 03-9647-9450 Pulnix Sensors Inc. Brisbane office : 1/50 Logan Road, Woofcongabba Queensland 4102, Australia Tel : 07-3891-3344

Fax: 07-3891-3355

In the U.K.

Pulnix Europe Ltd.
Pulnix House, Aviary Court.
Wade Road, Basingstoke,
Hampshire, RG24 BPE, U.K.
Tel. 01256-475555
Fax. 01256-486268